

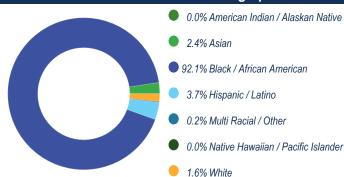
### **UNIVERSAL CHARTER** SCHOOL AT **AUDENRIED**

### 2021-22 SCHOOL PROGRESS REPORT ON **EDUCATION AND EQUITY**

School Code | 3417 Sector | Charter Network | Charters

Principal Name | Josh Anderson Address | 3301 Tasker St Phone I - Website I universalfamilyofschools.org/universal-audenried/ Report Type | High School Grades in Report | 9-12 Admissions Category | Neighborhood Turnaround Model I Renaissance Charter Receives K8 Report I No Oct 1 Enrollment | 546

#### **Student Enrollment and Demographics**



572

Total Number of Students Served for 10+ Davs Over the Year

8.2%

% English Learners

28.4%

% Students with IEPs

100.0%

% Economically Disadvantaged

#### **Student Attendance**

44.9%

% Students Attending at Least 95% of Instructional Days

66.1%

% Students Attending at Least 90% of Instructional Days

### Level 5

**Score Level** 

### **Performance**

At or Above Target in 2 out of 9 Eligible Metrics 22.2 %

### **Improvement**

Insufficient Data for Score

#### **Goal Performance (All Students)**

GOAL 4 | % of 11th Graders Proficient on Algebra. Biology, & Literature Keystones

Score: 10.6 %

-21.1 pts from 2021-2022 target

**NOT MEETING** 

no data prior year

GOAL 5 | % of 12th Grade Career and Technical **Education (CTE) Students Meeting Industry Standards** 

Score: 30.9 %

-29.1 pts from 2021-2022 target

no data prior year

American Indian / Alaskan Native

Insufficient Data for Score

Performance

Insufficient Data for Score

**Improvement** 

Level

#### **Asian**

Insufficient Data for Score

Insufficient Data for Score

#### Black / African American

**Insufficient Data** for Score

**Insufficient Data** for Score

### **Hispanic / Latino**

**Insufficient Data** for Score

**Insufficient Data** for Score

#### Multi Racial / Other

**Insufficient Data** for Score

**Insufficient Data** for Score

#### Native Hawaiian / Pacific Islander

**Insufficient Data** for Score

**Insufficient Data** for Score

#### White

**Insufficient Data** for Score

**Insufficient Data** for Score

### **English Learners**

**Insufficient Data** for Score

**Insufficient Data** for Score

#### Students with IEPs

**Insufficient Data** for Score

**Insufficient Data** for Score

### **Economically Disadvantaged**

**Insufficient Data** for Score

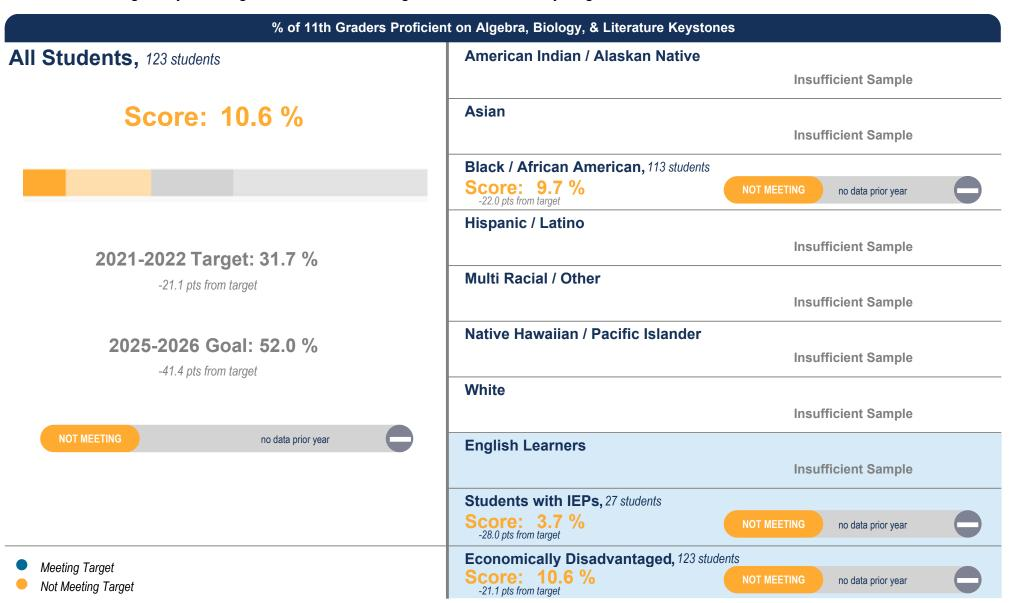
**Insufficient Data** for Score

Meeting Target Not Meeting Target

**Goal 4 - Keystone Proficiency** 

School Code | 3417 School Name | Universal Charter School at Audenried

**Goal 4:** The percentage of students who are proficient on all three state high school assessments (Algebra, Literature, and Biology) by the end of their 11th grade year will grow from 26.1% in August 2019 to 52.0% by August 2026.



**Goal 5 - Career and Technical Education** 

**Graduation and College Readiness** 

School Code | 3417 School Name | Universal Charter School at Audenried

**Goal 5:** The percentage of Career and Technical Education (CTE) students who pass an industry standards-based competency assessment by the end of their 12th grade year will grow from 54.5% in August 2019 to 80.0% in August 2026.

% of 12th Grade CTE Students Meeting Industry Standards

All Students, 97 students

Score: 30.9 %

2021-2022 Target: 60.0 %

-29.1 pts from target

2025-2026 Goal: 80.0 %

-49.1 pts from target

**NOT MEETING** 

no data prior year

AP, IB, or Dual Enrollment Course Metrics

2.1 %

% of Students Meeting Standard on AP Exam, on IB Exam, or in Dual Enrollment Course by End of 12th Grade 19.6 %

% of Students
Participating in but Not
Meeting Standard on AP
Exam, IB Exam, or Dual
Enrollment Course by the
End of 12th Grade

78.4 %

% of Students Not Participating in AP Exam, IB Exam, or Dual Enrollment Course by the End of 12th Grade

Other Key Metrics

85.4 %

24.3 %

26.8 %

Ninth-Grade On-Track Rate First-Fall Matriculation

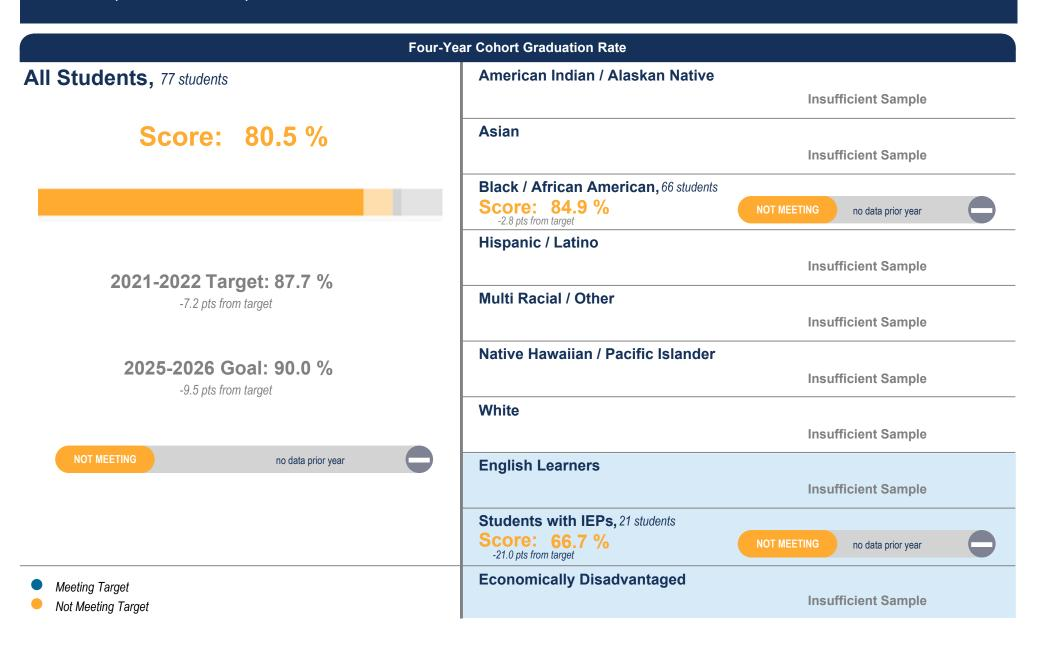
% of Students Completing the FAFSA by End of 12th Grade

Meeting Target

Not Meeting Target

**Graduation and College Readiness** 

School Code | 3417 School Name | Universal Charter School at Audenried



**Graduation and College Readiness** 

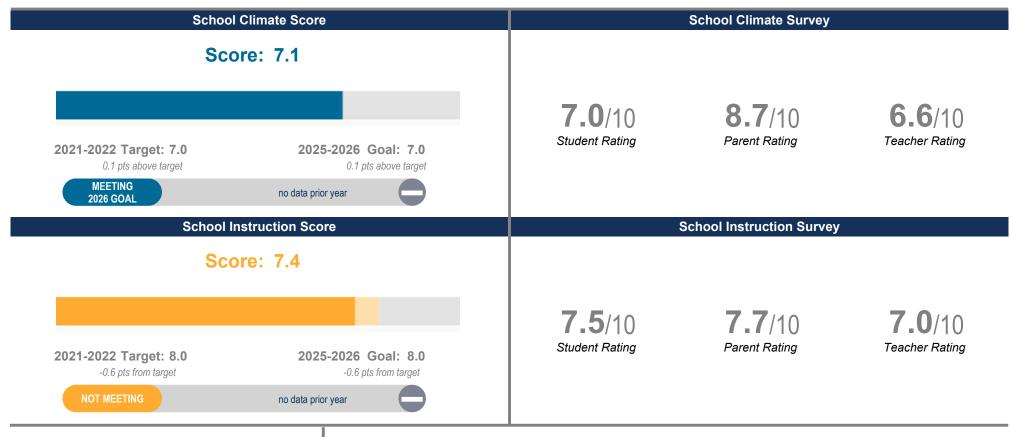
School Code | 3417 School Name | Universal Charter School at Audenried

Four-Year Cohort Drop	Four-Year Cohort Drop-Out Rate		Four-Year Cohort Continuation Rate		
All Students 6 out of 77 students Score: 7.8%		All Students 9 out of 77 students Score: 11.7	%		
American Indian / Alaskan Native	Insufficient Sample	American Indian / Alaskan Native	Insufficient Sample		
Asian	Insufficient Sample	Asian	Insufficient Sample		
Black / African American 3 out of 66 students	Score: 4.6%	Black / African American 7 out of 66 students	Score: 10.6%		
Hispanic / Latino	Insufficient Sample	Hispanic / Latino	Insufficient Sample		
Multi Racial / Other	Insufficient Sample	Multi Racial / Other	Insufficient Sample		
Native Hawaiian / Pacific Islander	Insufficient Sample	Native Hawaiian / Pacific Islander	Insufficient Sample		
White	Insufficient Sample	White	Insufficient Sample		
English Learners	Insufficient Sample	English Learners	Insufficient Sample		
Students with IEPs 1 out of 21 students	Score: 4.8%	Students with IEPs 6 out of 21 students	Score: 28.6%		
Economically Disadvantaged	Insufficient Sample	Economically Disadvantaged	Insufficient Sample		

**Guardrail 1 - Welcoming and Supportive Schools** 

School Code | 3417 School Name | Universal Charter School at Audenried

**Guardrail 1:** Every school will be a safe, welcoming and healthy place where our students, staff and community want to be and learn each day. This means that our schools will be: 1) environmentally safe and clean; and 2) spaces with inclusive climates that provide students with access to robust social, emotional, and mental health supports.



Meeting Target

Not Meeting Target

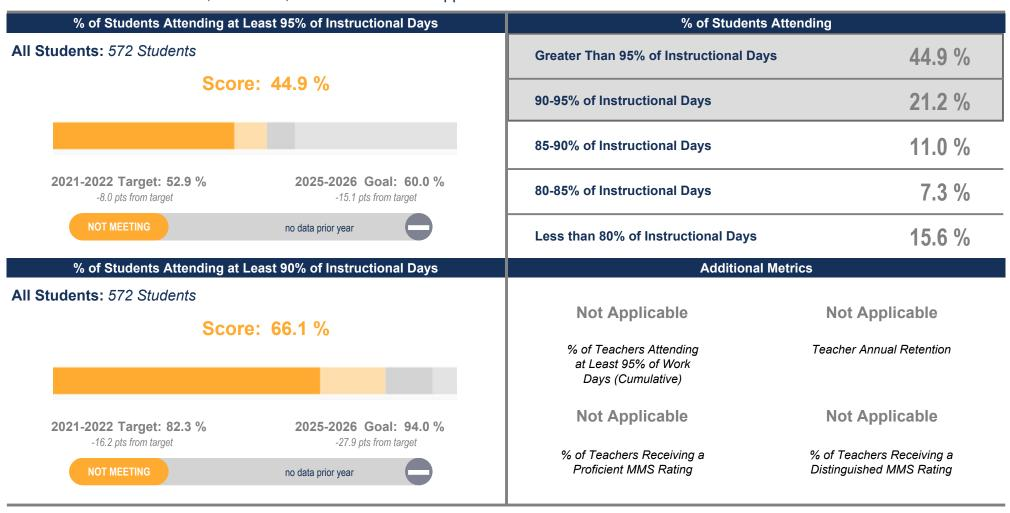


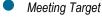
School Has at Least 2 Behavioral/Mental Health Support FTEs per 500 Students

**Guardrail 1 - Welcoming and Supportive Schools** 

School Code | 3417 School Name | Universal Charter School at Audenried

**Guardrail 1:** Every school will be a safe, welcoming and healthy place where our students, staff and community want to be and learn each day. This means that our schools will be: 1) environmentally safe and clean; and 2) spaces with inclusive climates that provide students with access to robust social, emotional, and mental health supports.





Not Meeting Target

Guardrail 2 - Enriching and Well-rounded School Experiences

Guardrail 3 - Partnering with Parents / Family Members

School Code | 3417 School Name | Universal Charter School at Audenried

**Guardrail 2:** Every student will have a well-rounded education with co-curricular opportunities, including arts and athletics, integrated into the school experience.

**Guardrail 3:** Every parent and guardian will be welcomed and encouraged to be partners in their child's school community.

% of Students Participating in Co-Curricular / Athletics Activities **School Relationship Score** Score: 7.4 % of Students Participating in Co-Curricular / Athletics Activities 2021-2022 Target: 8.0 **Data Unavailable** -0.6 pts from target **NOT MEETING** no data prior year **Additional Metrics Not Applicable** School Has a SAC/Parent Advisory Group **Not Applicable** School Has a SAC/Parent Advisory Group That Meets Regularly **Not Applicable** Meeting Target Number of SAC/Parent Advisory Group Not Meeting Target Meetings

**Guardrail 4 - Addressing Racist Practices** 

School Code | 3417 School Name | Universal Charter School at Audenried

Guardrail 4: Our students' potential will not be limited by practices that perpetuate systemic racism and hinder student achievement.

	Suspension Disproportionality			% of Students Receiving Zero Out-of-School Suspension		
	% of Enrollment (Total Enrollment)		% of Suspensions Given to Each Subgroup	All Students: 572	Students	
All Students						
American Indian / Alaskan Native	0.0 %	(0)	0.0 %	96.5 %		
Asian	2.4 %	(13)	0.0 %			
Black / African American	92.1 %	(503)	96.3 %	<b>2021-2022 Target</b> 1.5 pts above ta		2026 Goal: 95.0 % 1.5 pts above target
Hispanic / Latino	3.7 %	(20)	3.7 %	MEETING	no data p	orior year
Multi Racial / Other	0.2 %	(1)	0.0 %	2026 GOAL	no data p	nior year
Native Hawaiian / Pacific Islander	0.0 %	(0)	0.0 %	Disproportion	ality in AP, IB, and Dual En	rollment Courses
White	1.7 %	(9)	0.0 %	_ All Students	Black / African American	Hispanic / Latino
English Learners	8.2 %	(45)	0.0 %	20.6 %	19.8 %	75.0 %
Students with IEPs	28.4 %	(155)	18.5 %			
Economically Disadvantaged	100.0 %	(546)	100.0 %	<ul><li>Meeting Target</li><li>Not Meeting Tar</li></ul>	rget	